


ARCHITECTURAL METAL PANELS

Trapezoidal Standing Seam Panel



Application: Roof

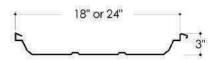
Coverage Widths: 18", 24" Minimum Slope: 1/4:12

Gauges: 22, 24

Panel Attachment: Concealed Fastening System, Low, High, Fixed, Sliding,

and Stand-off Clips

Finishes: Smooth (standard);



Vertical Standing Seam Panel




Application: Roof

Coverage Widths: 12", 16" Minimum Slope: 1/2:12 Gauges: 24 (standard); 22, 26 (optional)

Panel Attachment: Concealed Fastening System, Low, High (fixed or floating), Utility (no insulation clearance) Finishes: Smooth Striated (standard); Embossed Striated

(optional)



Architectural Direct Fastened Panel



Application: Wall Coverage Widths: 36" Rib Spacing: 12" on Center Rib Height: 1 & 1/8"

Gauges: 26 (standard); 22, 24, 29

(optional)

Panel Attachment: Exposed

Fastening System

Finishes: Smooth (standard);

Embossed (optional)



Concealed Fastener Architectural Panel



Application: Wall,

Fascia Coverage Widths: 12" Gauges: 26 (standard); 22, 20 (optional)

Panel Attachment: Concealed


Fastening System

Finishes: Smooth (standard);

Embossed (optional)



STANDARD METAL PANELS



Standard PBR

Application: Wall, Roof, Fascias, Soffit

Coverage Widths: 36" Rib Spacing: 12" on Center Rib Height: 1 & 1/4"

Gauges: 26 (standard); 22, 24, 29 (optional) Minimum Slope: 1/2:12 Panel Attachment: Exposed

Fastening System

Finishes: Smooth (standard); Embossed

(optional)



Corrugated Standard

Application: Wall, Roof, Fascias, Soffit

Coverage Widths: 32" Rib Spacing: 2.67" on Center

Rib Height: 7/8"

Gauges: 26 (standard); 22, 24, 29 (optional) Minimum Slope: 3:12 Panel Attachment: Exposed

Fastening System

Finishes: Smooth (standard); Embossed

(ontional)



Standard Utility

Application: Wall, Roof, Fascias, Soffit

Coverage Widths: 36" Rib Spacing: 6" on Center

Rib Height: 3/4"

Gauges: 26 (standard); 22, 24, 29 (optional) Minimum Slope: 1:12 Panel Attachment: Exposed

Fastening System

Finishes: Smooth (standard); Embossed

optional)

INSULATED METAL PANELS

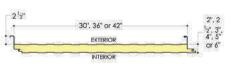
Vertical Standing Seam



Application: Roof Widths: 42" (standard); 30" 36" (optional)

Thickness: 2", 2.5", 3", 4", 5", 6" Gauges: Exterior: 24, 22; Interior: 26, 24, 22 Panel Attachment:

Concealed Fastening System Length: Recommended max. of 50'



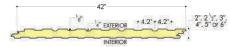






Enhanced Fluted





Standard Embossed Striated

Striated

24, 30, 36, 40, or 42

27, 21, Striated

Striated

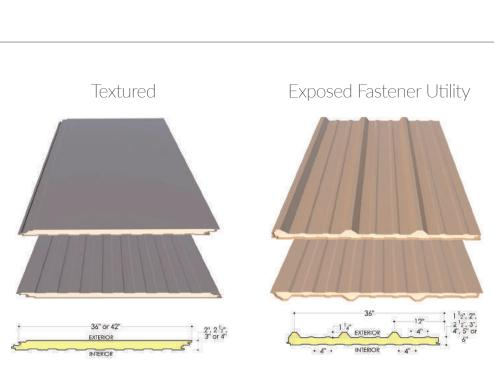
MIRRIOR

NITERIOR

NITERIOR


NITERIOR

Striated



COLOR CHART

Standard Colors (Siliconized Polyester Finish)



Premium Colors (KYNAR Finish)

